

## **Social Media Templates** For Home Remodelers

INSTALLATION INSTRUCTIONS

WWW.CRAFTSMANSHIPMARKETING.COM

# **Access Templates**

#### **CLICK HERE**



### How to install your templates

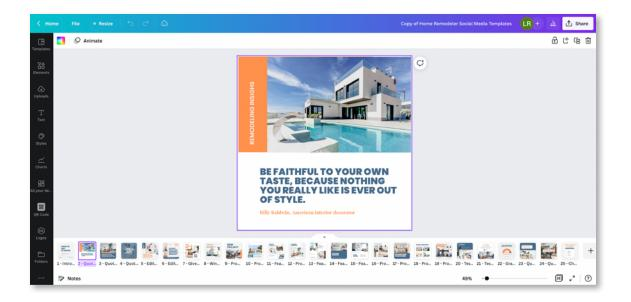
### **CREATE A CANVA ACCOUNT BEFORE ACCESSING**

This Template is edited with the free Design platform Canva. You will need a www.canva.com account to edit this template. If you don't currently have a canva account. You will need to register for one before downloading this template pack.

### How to edit your templates

If you haven't used Canva before I suggest you visit **Canva Design School** and watch some video tutorials. Don't worry Canva is very easy to use and this won't take long.

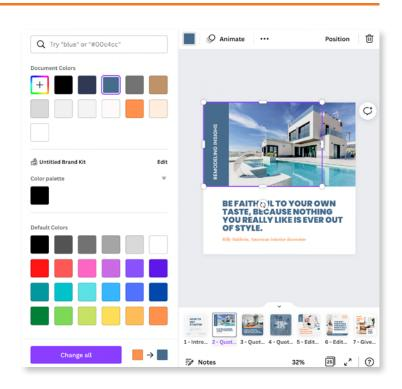
#### LEARN HOW



### **CHANGING COLORS**

To change the colour of a design element or background:

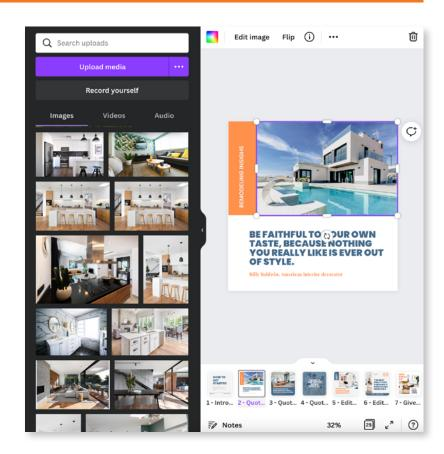
- 1. Select the element.
- 2. Select the colour swatch on the top left hand corner.
- 3. Change the colour to whatever you desire.



### **CHANGING IMAGES**

To add you own images / logo:

- 1. Click on the Uploads tab from the side panel.
- 2. Click on the green Upload an image button.
- 3. Select the file you wish to upload.



### Get a free, customized marketing plan

PROVEN TO DRAMATICALLY INCREASE YOUR REVENUE





